Antibiotics Point Prevalence

Jameela Al Salman, MD* Rawan Al Agha, MD** Zainab Ebrahim, MD** Mohammed Al Majed, MD** Safa Al Taitoon, MD** Zainab Al Tajer, MD** Maryam Omran, MD** Fatema Al Nashaba, MD** Amani Al Arrayedh, MD** Ahmed Radhi, MD** Noor Nooh, MD** Amna Al Awadhi, MD**

Maryam Al Alawi, MD**

Background: Antibiotics have changed the practice of medicine. The widespread use of antibiotics has led to the emergence of drug resistance. The Global Point Prevalence Survey of Antimicrobial Consumption and Resistance (Global-PPS) is a motivated project to develop the point-prevalence surveys (PPS) carried out by the European Surveillance of Antimicrobial Consumption (ESAC).

Objective: To monitor the prescription of antibiotics, improve the quality of antibiotics prescription and determine the variations in drug prescription.

Design: A Prospective Study.

Setting: Salmaniya Medical Complex, Bahrain.

Method: The Laboratory of Medical Microbiology (UA, Belgium) designed the Global-PPS WebPPS program, a web-based application for data-entry and reporting. Online registration of participating hospitals on the WebPPS program was performed by the locally designated personnel. All wards in the hospital were included in the data collection. Three hundred seventy-two patients were included in the study. Data collected from 1 February 2015 to 30 April 2015 were documented.

Result: Three hundred seventy-two patients were included in the study. Three hundred and seven (82.5%) patients were adults, 45 (12.1%) were children and 20 (5.4%) were neonates. Two hundred sixty-three (70.7%) were on antibiotics. All the children, 45 (12.1%) were on antibiotics. β -lactams other than penicillin was prescribed in 158 (42.5%) patients followed by penicillin in 57 (15.3%) patients. The most common indication for antibiotics use was pneumonia, 43 (11.5%) patients and lower urinary tract infections, 31 (8.3%) patients.

Conclusion: The point prevalence study has shown an overuse of antimicrobials with an increasing use of drugs, particularly among pediatrics. Therefore, antibiotic supervising initiatives to limit the overuse is needed.

Bahrain Med Bull 2017; 39(4): 220 - 224

The widespread use of antibiotics has led to the emergence of drug resistance. The misuse of antibiotics is a major factor for resistance development. Patients who are hospitalized could frequently receive antibiotics; it was found that 50% of all antibiotics used may be inappropriate¹.

The Centers for Disease Control and Prevention (CDC) estimates that more than two million people are infected with antibiotic-resistant organisms, resulting in 23,000 deaths annually². The misuse of antibiotics include the following: drugs prescribed unnecessarily, delay in antibiotics initiation in critically sick patients, the dose does not match the specific patient condition or infection, the duration is either too long or short, the antibiotic is not streamlined with the microbiological

Consultant and Head of Department
Resident

Department of Internal Medicine Salmaniya Medical Complex P.O. Box 12 The Kingdom of Bahrain E-mail: jsalman@health.gov.bh results, broad-spectrum antibiotic is used open-handedly, or narrow-spectrum antibiotic is used incorrectly³.

The judicious use of antimicrobials could stop the development of antibiotic-resistant bacteria. In addition, decreasing use of antibiotics has been shown to lower the incidence of Clostridium diffcile infection⁴. It is advised to improve antibiotic prescription through establishing hospital antibiotic guidelines, consulting infectious disease physicians, a microbiologist and clinical pharmacist for their input regarding the use of the medications. An Antibiotic Stewardship Program (ASPA) could optimize the management of infections and lower the adverse effect of antimicrobials⁵. The Global Point Prevalence Survey of Antimicrobial Consumption and Resistance (GLOBAL-PPS) is a motivated project to develop the point-prevalence surveys (PPS) carried out by the European Surveillance of Antimicrobial Consumption (ESAC). The ARPEC projects were funded by the European Commission. The Global-PPS aims to have a standardized surveillance method of data collection that could be used to monitor rates of antimicrobial prescribing in hospitalized patients worldwide.

The aim of this study was to monitor the prescription of antibiotics, improve the quality of antibiotics prescription and determine the variations in drug prescription.

METHOD

Participating hospitals in the WebPPS program were registered online. The Laboratory of Medical Microbiology (UA, Belgium) designed the Global-PPS WebPPS program, a webbased application for data-entry and reporting. Data collected from 1 February 2015 to 30 April 2015 were documented. Data entry and validation was available for two months, after which, the window of data collection was closed. Three hundred seventy-two patients were included in the study. Three hundred seven (82.5%) were adult patients, 45 (12.1%) were children and 20 (5.4%) were neonates.

All wards in the hospital were included in the data collection. Each ward was surveyed only once. In addition, all beds in the same wards were surveyed on the same day to monitor the number of admitted patients.

All inpatients on antimicrobial agents at 8 o'clock on the day of the survey were included. Any antibiotics prescribed later during the day were not included. The study excluded ambulatory patients attending the hospital's day unit. Emergency admissions in the ward were excluded.

Antibacterial, antifungal, antituberculosis, antibiotics, antiprotozoal, antivirals and antimalarial were included in the drug survey. Topical antimicrobials and topical antivirals were excluded.

RESULT

Multiple countries from all continents except Antarctica participated in the point prevalence project. Some countries have participated with more than one hospital. The highest number of participants was from Europe with 23 countries and 200 hospitals. The second highest contribution of hospitals was from Asia with total 54 hospitals, see table 1.

Table1: Countries and Hospitals in the Project

Continent	No. of Countries	No. of Hospitals	
North America	2	22	
South America	4	20	
Africa	2	5	
Europe	23	200	
West and Central Asia	9	25	
East and South Asia	6	29	
Australia and New Zealand	2	9	
Total	48	310	

Three hundred seventy-two patients from our institution were included in the study. Three hundred seven (82.5%) patients were adults. One hundred four (28%) patients were from the general adult medical ward, 163 (43.8%) from surgical wards, 19 (5.1%) from the Intensive Care Unit (ICU) and 21 (5.6%) from hematology/oncology ward; 263 (70.7%) patients were on antibiotics, see figure 1.

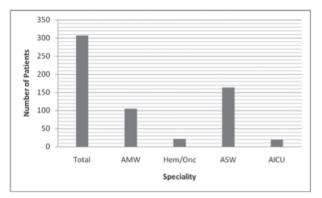


Figure 1: The Prevalence of Antibiotics Use among Adults AMW: adult medical ward ASW: adult surgical ward Hem/Onc: hematology/oncology AICU: adult intensive care unit

In pediatrics, all 45 (12.1%) patients were on antibiotics; 31 (8.3%) patients were from the pediatric general ward, one (0.3%) patient from hematology/oncology unit, 10 (2.7%) from the pediatric surgical ward and 3 (0.8%) from the ICU, see figure 2. In addition, 20 (5.4%) neonates admitted in the neonatal ward were on antibiotics.

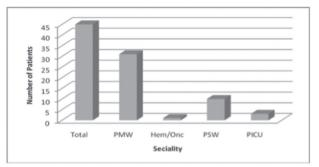


Figure 2: Prevalence of Antibiotics Use among Pediatrics PMW: pediatric medical ward PSW: pediatric surgical ward Hem/Onc: hematology/ oncology PICU: pediatric intensive care unit

The most commonly used antimicrobials were as follows: Other β -lactams 158 (42.5%), penicillin 57 (15.3%), other antimicrobials 55 (17.8%), macrolides 17 (4.6%) and 14 (3.8%) aminoglycosides, respectively, see figure 3.

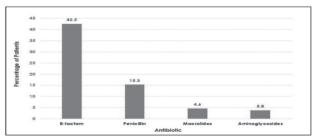


Figure 3: Antibiotics Use in Bahrain's Hospital

In our study, β-lactams other than penicillin were used in 215 (57.8%) patients as follows: 92 (24.7%) patients received third generation Cephalosporin, 64 (17.2%) patients received second generation Cephalosporin, 52 (13.9%) patients received Carbapenems and 7 (1.9%) patients received fourth generation Cephalosporin, see figure 4.

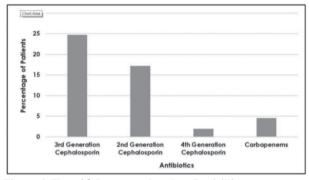


Figure 4: Use of B-Lactams other than Penicillin

The study showed that the use of antimicrobials in the adult medical wards were as follows: 53 (14.2%) β -Lactams other than penicillin, 26 (6.9%) penicillin, 25 (6.7%) other antimicrobials and 13 (3.5%) used macrolides; some patients were on two antibiotics, see figure 5.

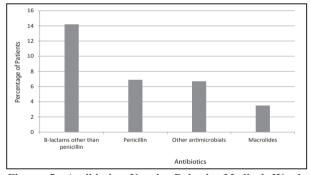


Figure 5: Antibiotics Use in Bahrain Medical Wards Including Adult and Pediatrics

β-lactams other than penicillin were the most commonly used antibiotics by surgeons followed by penicillin, see figure 6.

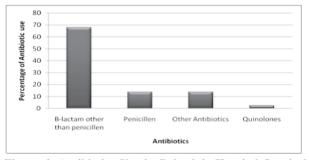


Figure 6: Antibiotics Use in Bahrain's Hospital Surgical Wards (Adult and Pediatrics)

Eleven (3%) adult patients were treated in the ICU, five (1.3%) patients were on β -lactams other than penicillin, one (0.3%) patient was on penicillin, one (0.3%) patient on Tetracycline, 3 (0.8%) patients were on other antimicrobials and one (0.3%) on aminoglycosides and quinolones, see figure 7.

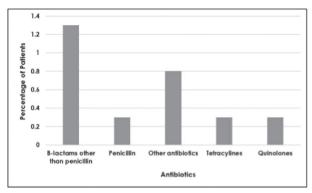


Figure 7: Antibiotics Use in Bahrain's Hospital Adult ICU

Eight (2.2%) patients in the adults ICU were managed with β-lactams other than penicillin; the majority received Carbapenem, followed by third generation Cephalosporin and second generation Cephalosporin, see figure 8.

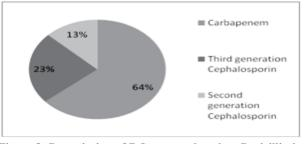


Figure 8: Prescription of B-Lactam other than Penicillin in Bahrain's Adult ICU

In the pediatrics ICU, two (0.5%) patients were using a combination of macrolides, penicillin and other antimicrobials.

In the NICU, aminoglycoside was used in six (1.6%) patients. Penicillin in five (1.3%), other β -lactams were used in four (1.1%), four patients (1.1%) were on other antibacterial and one patient (0.3%) on sulfonamides and trimethoprim, see figure 9.

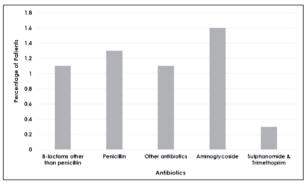


Figure 9: Antibiotics Use in NICU

In our study, 141 (37.9%) patients had a community-acquired infection (CAI), and 116 (31.2%) patients had a hospitalacquired infection (HAI). Twenty-two (5.9%) CAI patients had targeted treatment with antimicrobials and 119 (31.9%) were treated empirically. Seventy-four (19.9%) HAI patients had targeted treatment and 42 (11.3%) patients received empirical antimicrobial management, see figure 10. One hundred twentyone (32.5%) patients had antimicrobials as a prophylaxis. Surgeons had a higher rate of antimicrobial prophylaxis, 103 (27.7%) patients compared to medical wards, 18 (4.8%) patients.

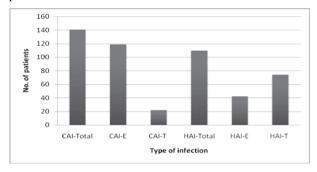


Figure 10: Community Acquired Infection and Hospital Acquired Infection

CAI: community acquired infection

CAI-E: community-acquired infection with empirical treatment **CAI-T:** community-acquired infection with targeted treatment **HAI:** hospital acquired infection

HAI-E: hospital acquired infection with empirical treatment **HAI-T:** hospital acquired infection with targeted treatment

The reasons for the therapeutic use of antibiotics were documented in 153 (41.1%) patients; 43 (11.6%) patients had pneumonia, 31 (8.3%) patients had lower urinary tract infections, 15 (4%) patients had gastrointestinal infections, 15 (4%) patients had soft tissue infections, 13 (3.5%) patients had sepsis, 10 (2.7%) patients had pyelonephritis, 7 (1.9%) patients had ear, nose and throat infections, 6 (1.6%) patients had bone and joint infections, 5 (1.3%) patients had bacteremia and 8 (2.1%) patients had other infections, see figure 11.

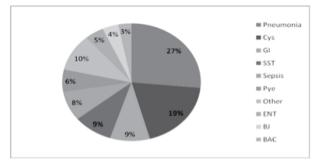


Figure 11: Ten Diagnoses Treated with Therapeutic Antimicrobials

Cys: lower urinary tract infection **GI:** gastrointestinal **SST:** skin and soft tissue

Pye: upper urinary tract infection **ENT:** ear, nose, and throat **BJ:** bone and joint **BAC:** bacteremia

The reasons for using antimicrobials in all wards were only mentioned in the medical notes of 106 (28.5%) patients, followed by 77 (20.7%) in surgical notes and 51 (13.7%) in ICU notes. The surgeons follow the guidelines of antimicrobials prescription in 99 (26.6%) patients followed by internists in 51 (13.7%) patients and the ICU in 23 (6.2%) patients, see table 2.

Table 2: ICU, Surgical and Medical Wards Quality Indicators

	Medical	Surgical	ICU
Reason in notes	106	77	51
Guidelines missing	6	6	5
Guidelines compliance	51	99	23
Stop/Review Date	58	24	6

The most common antibiotics used in the treatment of sepsis in adults and pediatrics (excluding NICU patients) were Ceftriaxone followed by Linezolid, Meropenem and Ampicillin. The least prescribed were Piperacillin and enzyme inhibitor. Amoxicillin, enzyme inhibitor, and Vancomycin were not prescribed in both age groups. In this study, Clarithromycin, Meropenem and Amoxicillin were used to treat pneumonia (community or hospital acquired infection).

DISCUSSION

The objective of antibiotics control is to control the emerging and rapidly increasing antibiotics resistance⁶. The ideal method is to have all patients treated with the most effective, least costly and least toxic for a precise duration of time that is needed to cure or prevent an infection⁷.

This study has revealed an increasing use of antimicrobials and drugs in pediatric departments; it has reached 100% in most of the wards, including the ICU. Overuse of antimicrobials would not only encourage drug resistance, but also cause a high financial burden. Reducing the burden of antibiotics-resistant infections by just 20% would save 3.2 to 5.2 billion dollars in health care costs each year and reduce 11.3 million additional in-hospital days for patients with bacterial resistance infections⁸. A study found that implementing guidelines for the treatment of community-acquired pneumonia may help in the use of shorter courses of therapy and thus, saving money and improving patient safety. In addition, targeting certain infections may lower antibiotics use⁹.

Antibiotics are frequently used in approximately 30% of patients undergoing surgery to prevent postoperative surgical site infections (SSI). Improper utilization of antibiotics could increase resistance towards antibiotics, morbidity, mortality and cost of health-care¹⁰. In one study, 26.4% patients received at least one course of inappropriate antibiotic therapy. The most common causes of inappropriate prophylactic antibiotics were inappropriate timing and duration, choice of antibiotics and indication¹¹. Similarly, in our study, it was noticed that the reasons for antibiotics prescription were not documented for the majority, and no review or update for the antibiotics were made. The most commonly used antibiotic was Cephalosporin, particularly the third generation, whether for prophylaxis or treatment.

A Spanish national multicenter study analyzed all patients admitted to ICUs who received antibiotics within the first 6 hours of diagnosis of severe sepsis or septic shock. The study concluded that β -lactams, including Carbapenems, are the most frequently prescribed antibiotics in empiric therapy in patients with severe sepsis and septic shock¹³. In our study, the most common antibiotics used in the treatment of sepsis in adults and pediatrics (excluding patients in NICU) was Ceftriaxone (a third generation Cephalosporin) followed equally by Linezolid, Meropenem (Carbapenem) and Amoxicillin.

The Spanish study confirmed the increased survival in patients managed with combination therapy. Previously, multidrug-resistant pathogens were found almost completely in nosocomial infections. However, community-acquired infections are now often caused by antibiotic-resistant bacteria. Therefore, initial therapy frequently includes a combination of different antimicrobial agents due to increasing multidrug-resistant gram-negative pathogens in the community^{14,15}.

In our study, the antibiotic use, particularly in pediatric patients, should be reviewed and assessed by clinicians and clinical pharmacists. In one study, several methods to prevent overuse of antibiotics were found: computerized order entry supported by a clinical summary and need for the drug prescription, ward-based clinical pharmacists and improving the clinical/verbal communication among nurses, physicians and pharmacists¹⁶.

CONCLUSION

This study reveals the high rate of antimicrobial use for the different clinical indications and a high rate of use of broad spectrum antibiotics. This emphasizes the importance of antimicrobial stewardship program and the need to strengthen all its elements.

Author Contribution: All authors share equal effort contribution towards (1) substantial contributions to conception and design, acquisition, analysis and interpretation of data; (2) drafting the article and revising it critically for important intellectual content; and (3) final approval of the manuscript version to be published. Yes.

Potential Conflicts of Interest: None.

Competing Interest: None.

Sponsorship: None.

Acceptance Date: 1 September 2017.

Ethical Approval: Approved by the Research Committee, Salmaniya Medical Complex, Bahrain.

REFERENCES

- Davey P, Brown E, Fenelon L, et al. Interventions to Improve Antibiotic Prescribing Practices for Hospital Inpatients. Cochrane Database Syst Rev 2005; (4):CD003543.
- Centers for Disease Control and Prevention. Antibiotic Resistance Threats in the United States. Atlanta, GA: CDC, 2013.
- 3. Gyssens IC, van den Broek PJ, Kullberg BJ, et al. Optimizing Antimicrobial Therapy. A Method for

Antimicrobial Drug Use Evaluation. J Antimicrob Chemother 1992; 30(5):724-7.

- Carling P, Fung T, Killion A, et al. Favorable Impact of a Multidisciplinary Antibiotic Management Program Conducted During 7 Years. Infect Control Hosp Epidemiol 2003; 24(9):699-706.
- DiazGranados CA. Prospective Audit for Antimicrobial Stewardship in Intensive Care: Impact on Resistance and Clinical Outcomes. Am J Infect Control 2012; 40(6):526-9.
- Hospital Antibiotic Control Measures in the UK. Working Party of the British Society for Antimicrobial Chemotherapy. J Antimicrob Chemother 1994; 34(1):21-42.
- McGowan JE Jr. Do Intensive Hospital Antibiotic Control Programs Prevent the Spread of Antibiotic Resistance? Infect Control Hosp Epidemiol 1994; 15(7):478-83.
- 8. Infections: Prevention and Treatment. APUA Newsletter 2015-2016; 33(3).
- 9. Centers for Disease Control and Prevention. Educational Resources.http://www.cdc.gov/getsmart/week/educational-resources/hcp.html Accessed in January 2017.
- Dohmen PM. Antibiotic Resistance in Common Pathogens Reinforces the Need to Minimise Surgical Site Infections. J Hosp Infect 2008; 70 Suppl 2:15-20.
- Lim MK, Lai PS, Ponnampalavanar SS, et al. Antibiotics in Surgical Wards: Use or Misuse? A Newly Industrialized Country's Perspective. J Infect Dev Ctries 2015; 9(11):1264-71.
- Miliani K, L'Hériteau F, Astagneau P, et al. Non-Compliance with Recommendations for the Practice of Antibiotic Prophylaxis and Risk of Surgical Site Infection: Results of a Multilevel Analysis from the INCISO Surveillance Network. J Antimicrob Chemother 2009; 64(6):1307-15.
- Díaz-Martín A, Martínez-González ML, Ferrer R, et al. Antibiotic Prescription Patterns in the Empiric Therapy of Severe Sepsis: Combination of Antimicrobials with Different Mechanisms of Action Reduces Mortality. Crit Care 2012; 16(6): R223.
- Ferrer R, Artigas A, Suarez D, et al. Effectiveness of Treatments for Severe Sepsis: A Prospective, Multicenter, Observational Study. Am J Respir Crit Care Med 2009; 180(9):861-6.
- 15. de With K, Meyer E, Steib-Bauert M, et al. Antibiotic Use in Two Cohorts of German Intensive Care Units. J Hosp Infect 2006; 64(3):231-7.
- Fortescue EB, Kaushal R, Landrigan CP, et al. Prioritizing Strategies for Preventing Medication Errors and Adverse Drug Events in Pediatric Inpatients. Pediatrics 2003; 111(4): 722-729.